

nmma.org

### **ECONOMIC SIGNIFICANCE** OF RECREATIONAL BOATING IN

# MICHIGAN

#### CONGRESSIONAL DISTRICT 8

Number of Recreational Boats\*

55,396

Recreational Boating Industry Businesses

Total Jobs

4.431

Annual Recreational Boating-Related Spending

**\$237.4** MILLION



TOTAL ANNUAL **ECONOMIC IMPACT** 

\$560.0

#### RECREATIONAL BOATS IN MI-8

RECREATIONAL DOATS IN	
TOTAL BOATS*	> 55,396
REGISTERED BOATS	55,396
Power boats	44,503
PWCs	8,930
Sailboats	1,901
Other Boats	62
HOUSEHOLDS PER BOAT	4.9

**POWER BOATS** 80%







40

6

9

25

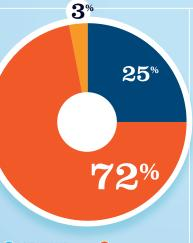


\* Total boats are registered boats as reported by states to the USCG.

#### RECREATIONAL BOATING **CREATES JOBS IN MI-8**

TOTAL BOATING JOBS	342
Boat Building	-
Motor / Engine Mfgr.	-
Accessory / Supplies Mfgr.	11
Dealers / Wholesalers	247
Boat Services	84





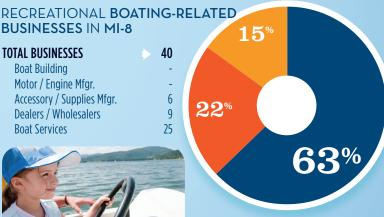
BOAT BUILDING †

BOAT SERVICES MOTOR/ENG. MFGR. †

ACC./SUPPLIES MFGR.

## **BUSINESSES IN MI-8 TOTAL BUSINESSES Boat Building** Motor / Engine Mfgr. Accessory / Supplies Mfgr. Dealers / Wholesalers **Boat Services**

DLRS/WHOLESALERS



BOAT BUILDING †

DIRS/WHOLESALERS

MOTOR/ENG. MFGR. †

BOAT SERVICES

† 0%


ACC./SUPPLIES MFGR.

#### **ESTIMATED JOBS IMPACT OF RECREATIONAL BOATING-RELATED SPENDING IN MI-8**

EST. TOTAL JOBS	4,431
EST. TOTAL LABOR INCOME	\$183.2
Est. Direct Income	\$74.4
Est. Indirect Income	\$45.7
Est. Induced Income	\$63.1



1,441 **INDUCED JOBS** 818 **INDIRECT JOBS** 2.172



#### RECREATIONAL BOATING **INDUSTRY SALES IN MI-8**

	MILLIONS
Boat Building	\$0.0
Motor / Engine Mfgr.	\$0.0
Accessory / Supplies Mfgr.	\$2.1
TOTAL MFGR. SALES	<b>\$2.1</b>
Dealers / Wholesalers	\$95.6
Boat Services	\$23.6
TOTAL RETAIL & SERVICES SALES	> \$119.2
<u> </u>	

DLRS/WHOLESALERS BOAT SERVICES

MOTOR/ENG. MFGR. ACC./SUPPLIES MFGR.

